

Maryland Child Care Resource Network

Child Care Demographics

2020

## Frederick County Report

Frederick County has experienced strong long-term economic growth and is successful in attracting and retaining millennial workers. With its strategic location, comprehensive transportation network, educated workforce and moderate business costs, Frederick has attracted a diverse industry mix. The county has successfully blended its rich agriculture heritage with a world-class advanced technology sector, and is a leader in craft beverage sector growth. Computing and IT, manufacturing, and tourism are also thriving. The City of Frederick is intersected by five interstate and national highways, which provide easy access within the Mid-Atlantic Region.

Frederick County's more than 6,300 businesses employ over 86,000 workers, generating \$11 billion in economic activity. Complementing the life-saving federal research facilities are major private sector employers including Astra Zeneca, Lonza, Thermo Fisher, UnitedHealthcare, Fannie Mae and Wells Fargo Home Mortgage regional headquarters. Significant recent projects include: the locations of Kite Pharma, Wilcoxon Sensing Technologies, a new U.S. headquarters for German-based Indivumed, HealthWell Foundation, and Dunkin Donuts Centralized Kitchen.

http://commerce.maryland.gov/Documents/ResearchDocument/FrederickBef.pdf Source: Maryland Department of Commerce, Brief Economic Facts, 2019.

The Maryland Child Care Resource Network and Maryland Family Network, Inc. are co-publishers of this Frederick County Report for the Network's Maryland Child Care Demographics Report series. The series includes reports for the State, for each of Maryland's 23 counties and the City of Baltimore.

This publication was produced as a work for hire for the benefit of, and with funds from, the Maryland State Department of Education.

## Frequently Requested Child Care Information

### **Child Population 2010**

Age Group	Number in age group
0-1	5,551
2-4	9,311
5-9	16,303
10-11	6,804
Total	37,969

Source: Maryland Department of Planning (MDP), 2010 Census Summary File 1.

## Child Care Costs as Compared to Other Major Household Expenses

The estimated current median family income in Frederick is \$105,674<sup>6</sup>. A family of four that included a couple and two children ages 0-23 months and 2-4 years can be expected to have the following yearly household expenses:

Expense		Cost	% of Income
Child Care Infant <sup>1</sup> Preschooler <sup>2</sup>	\$11,732 \$11,383	\$ 23,115	21.9%
Food <sup>3</sup>		\$ 10,674	10.1%
Housing⁴		\$ 24,960	23.6%
Taxes⁵		\$ 25,425	24.1%
Total		\$ 84,174	79.7%

<sup>1</sup> Average cost of full-time care in a family child care home (LOCATE, 2019). <sup>2</sup> Average cost of full-time care in a child care center (LOCATE, 2019). <sup>3</sup>National average cost of food at home based on a moderate cost plan (Cost of Food at Home Estimated for Food Plans at Four Cost Level, July 2019), U.S. Average, United States Department of Agriculture). <sup>4</sup>Based on U.S. Bureau of the Census 2010 median selected owner costs with a mortgage; included mortgage, taxes, insurance and utilities. <sup>5</sup>State and local taxes per Comptroller of Maryland (2019), Medicare and FICA taxes per moneychimp.com (2019). Taxes do not reflect Earned Income Credit. 6Current income as shown in the Geolytics Report dated July 2019. This data cannot be compared to previous data.

### Average Weekly Cost of Full-time Child Care

Frederick County		
	Family Child	Child
	Care Programs	Care Centers
0-23 months	\$225.62	\$ 345.92
2-4 years	\$183.09	\$ 218.90
5 years <sup>1</sup>	\$171.40	\$ 247.21
School Age Full <sup>2</sup>	\$150.33	\$ 159.45
School Age B/A <sup>3</sup>	\$ 103.76	\$ 111.69

Source: MFN/LOCATE: Child Care, 6/19.

'Average cost of full time care for a 5 year old. Defined as child being in full time child care or being in kindergarten and out-of-school child care, i.e., holidays, school closures and summers. 'Average cost of full time care for a 6+ school age child (out-of-school child care, i.e., holidays, school closures and summers). 'Average cost of before and after school child care.

## Number of Frederick Children under 12 with Mothers in the Work Force<sup>1</sup>

 $34,690 - 79.5\%^2$  of total 2019 child population under 12 (43,635).

'Source: MFN/LOCATE: Child Care. <sup>2</sup>Percent based on 2010 census data. Total population number based on GeoLytics, Inc. report, 2019.

## Frederick County

### Population Information

### Child Population<sup>1</sup>

		2000		2010
	Frederick	Maryland	Frederick	Maryland
0-3 years	8,218	209,218	8,607	217,560
3-4 years	5,838	144,175	6,255	146,928
5 years	3,016	74,546	3,148	72,700
6-9 years	12,580	316,772	13,155	294,168
10-11 year	s 6,403	162,481	6,804	151,023
Total	36,055	907,192	37,969	882,379

Source: U.S. Bureau of the Census, 2000, 2010.

### Female Population (selected ages)

Age Group	2000	2010
20-24	4,959	6,532
25-29	5,792	6,859
30-34	8,031	7,062
Total	18,782	20,453

Source: U.S. Bureau of the Census, 2000, 2010.

## Work Force Information Total Population Ages 16+ in Work Force

Frederick	Maryland
62,431	1,570,193
69,656	1,623,215
49,673	1,351,034
57,478	1,418,491
25.7% (+)	16.2%(+)
21.2% (+)	14.4%(+)
	62,431 69,656 49,673 57,478 25.7% (+)

Source: U.S. Bureau of the Census, 2000, 2010 American Community Survey (ACS).

### Females (16+) with Children

Age Group	2000	2010	Change
Total females (16+) with children under 6	6,085	17,204	N/A*
Total females (16+) with children under 6 in the work force	4,125	N/A*	N/A*
Total females (16+) with children 6-17	14,990	40,447	N/A*
Total females (16+) with children 6-17 in the work force	12,150	N/A*	N/A*

### **Total Population**

	Frederick	Maryland
2010	233,385	5,773,552
2000	195,277	5,296,486
1995	175,001	5,046,079
1990	150,208	4,780,753
1980	114,792	4,216,975

Source: U.S. Bureau of the Census, 2010, 2000, 1990, 1980.

### Male Population (selected ages)

Age Group	2000	2010
20-24	4,746	6,705
25-29	5,773	6,758
30-34	7,434	6,753
Total	17,953	20,216

Source: U.S. Bureau of the Census, 2000, 2010.

### Households

	2000	2010
Total household population	190,622	229,203
Total # of households	70,060	84,800
Average household size	2.72	2.70

Source: U.S. Bureau of the Census, 2000, 2010.

Source: U.S. Bureau of the Census, 2010 ACS.

<sup>\*</sup> Comparable data not available for 2010 census.

## Demographics

### Census Information

### **Families and Poverty**

	2000	%	2010	%	%Change
All Families	51,949	100%	61,198	100%	17.8%(+)
Families Below Poverty Level	1,530	2.9%	1,897	3.1%	24.0%(+)
All Families w/Children Under 6**	6,337	N/A*	6,115	100%	N/A*
Families w/Children Under 5 Below Poverty Level	595	N/A*	N/A*	4.7%	N/A*
All Families w/Children Under 18	20,015	100%	29,285	100%	46.7%(+)
Families w/Children Under 18 Below Poverty Level	1,182	5.9%	1,406	4.8%	19.0%(+)

Source: U.S. Bureau of the Census, 2000, 2010. Prepared by MDP.

### **Educational Attainment**

	Frederick	%Adult Pop. Over 25 Yrs	Maryland	%Adult Pop. Over 25 Yrs
High Schoo Grad or Higher	142,563	91.6%	3,410,847	88.1%
Bachelor's Degree or Higher	59,008	37.9%	1,396,843	36.1%

Source: U.S. Bureau of the Census, 2010 (ACS).

### **Children and Poverty**

	2000	%	2010	%	%Change
Total Related Children					
Under 18	50,027	100%	53,766	100%	7.5%(+)
Total Children Under 18 Below Poverty Level	2.735	5.5%	3,495	6.5%	27.8%(+)
Total Children Under 5 Below Poverty Level	800	6.2%	N/A*	7.0%	N/A*
Total Children 5-17 Below Poverty Level	1,935	5.2%	N/A*	6.3%	N/A*

Source: U.S. Bureau of the Census, 2000, 2010. Prepared by MDP.

#### **Families**

Frederick	Total	Total # of All Families With Related Children Under Age 6	Total # of All Families With Related Children Under Age 18
2000	51,949	6,337	20,015
2010	61,198	8,521	31,496
Change	17.8%(+)	34.5%(+)	57.4%(+)

Maryland	d Total	Total # of All Families With Related Children Under Age 6	Total # of All Families With Related Children Under Age 18
2000	1,359,318	150,011	662,172
2010	1,447,000	170,870	728,045
Change	6.5%(+)	13.9%(+)	9.9%(+)

Source: U.S. Bureau of the Census, 2000, 2010. Prepared by MDP.

<sup>\*</sup>Comparable data not available from 2010 Census.

<sup>\*</sup>Comparable data not available from 2010 Census.

## Frederick County

### Income, Unemployment and Housing Information

### **Annual Wage Rate Information**

Public School Teacher Salary	\$69,381
Average (Frederick County)	<b>400,00</b> .
Public School Teacher Salary Average (MD)	\$70,463
Nonpublic School Teacher Average (Maryland)	\$56,552
Family Child Care Provider (Maryland)	\$39,884
Child Care Center Director (Maryland)	\$40,891
Center Senior Staff/Teacher (Maryland)	\$25,860
Center Aide (Maryland)	\$18,068

Sources: MSDE, Jan 2019, Association of Independent Maryland Schools (AIMS), 2018-19 school year, and MFN's 2019 Statewide Survey of Family Child Care Providers and Child Care Centers.

### **Family Income**

Median Family Income, 2010 Census	
Frederick	\$45,366
Maryland	\$83,137

U.S. Bureau of the Census, 2000, 2010 American Community Survey (ACS).

Median Household Income <sup>1</sup> :		
Frederick	\$92,788	
Maryland	\$72,254	

Income Distribution	Percent Households		
	Frederick	Maryland	
under \$25,000	10.7%	14.2%	
\$25,000 - \$49,999	15.2%	17.1%	
\$50,000 - \$74,999	16.9%	16.5%	
\$75,000 +	57.3%	52.2%	

Source: <sup>1</sup>GeoLytics, Inc. report, 2019. U.S. Bureau of the Census, 2013-2017 American Community Survey 5-Year Estimates. Data is not directly comparable to 2010 or earlier reports.

NOTE: Percentages may not total 100% because of rounding

### **Unemployment Rate**

	Frederick	Maryland
2000	2.0%	3.4%
2001	2.9%	4.0%
2002	2.7%	3.9%
2004	2.5%	3.9%
2005	2.8%	3.9%
2006	2.9%	3.7%
2007	2.9%	3.6%
2008	3.7%	4.5%
2009	5.9%	7.1%
2010	6.2%	7.3%
2011	6.2%	7.2%
2012	5.4%	6.5%
2013	5.3%	6.2%
2014	4.8%	5.6%
2015	4.4%	5.0%
2016	4.0%	4.5%
2017	3.6%	4.3%
2018	4.1%	4.5%
2019	3.6%	3.9%

 $\label{lem:maryland} \textbf{Maryland Department of Labor, Licensing and Regulation (DLLR) 6/2019}.$ 

### **Housing Information**

	Frederick	Maryland
Owner-Occupied housing	63,392 (75%)	1,426,267 (67%)
Renter-Occupied housing	20,572 (25%)	701,172 (33%)

Note: Percentage is based on total occupied housing units.

	Frederick	Maryland
Mean value of Owner-		
Occupied Housing	\$314,300	\$301,400
Median Selected Monthly		
Owner Costs With a Mortgage	\$2,080	\$2,016
Median Gross Residential		
Monthly Rent	\$1,158	\$1,131

Source: U.S. Bureau of the Census 2010 ACS.

## Demographics

### Supply of Regulated Early Childhood Programs and Education

### Children's Programs by Type with Capacity/ Enrollment

Pr	# of ograms	Capacity
Family Child Care Providers	312	2,403
*OCC Licensed Group Programs	122	7,690
8-12 Hour Child Care Centers	61	4,999
Infant/Toddler	40	657
Part-Day	29	N/A
Before/after School (School & Center-Based)	91	N/A
Employer-Sponsored Centers	0	0
Youth Camps	29	N/A
Nursery Schools	27	N/A
Private Kindergarten	11	N/A
**Head Start	6	enrollment: 242
***Public Pre-Kindergarten Site	es 22	

<sup>\*</sup>Note: Numbers do not total because facilities may have more than one type of program. Unless otherwise indicated, all programs are privately funded.

Source: MFN/LOCATE Child Care, 6/19; Maryland State Department of Education; Department of Health and Mental Hygiene.

#### Education

#### Public and Private Schools (Elementary and Middle)

	Public	Private*
Elementary Schools	37	0
Middle Schools	13	0
Combined	0	11

### **Elementary School Enrollment**

	Public	Private*
Pre-Kindergarten	1,259	1,269
Kindergarten	2,959	139
Grades 1 - 6	18,976	753
Total	23,194	2,161

Source: MSDE, 2018-19 school year. Enrollment figures are for September 30, 2018. Private schools include MSDE approved schools and those operated by a tax-exempt religious organization which hold a letter of exemption from approval in accordance with State law.

## Density of Family Providers and Center Programs by Community/Zip Code

The following chart shows the number of registered family child care providers and licensed full-day child care centers in Frederick as of June 30, 2019.

	Fami		2 Hour	
Zip Code	Prov	iders %	Centers	%
Adamstown 21710	8	2.6	2	3.3
Brunswick 21716	8	2.6	1	1.6
Clarksburg 20871	0	0.0	1	1.6
Emmitsburg 21727	5	1.6	0	0.0
Frederick 21701	33	10.6	9	14.8
Frederick 21702	51	16.3	11	18.0
Frederick 21703	56	17.9	7	11.5
Frederick 21704	22	7.1	3	4.9
Ijamsville 21754	4	1.3	4	6.6
Jefferson 21755	7	2.2	2	3.3
Keymar 21757	0	0.0	1	1.6
Knoxville 21758	8	2.6	0	0.0
Libertytown 21762	1	0.3	0	0.0
Middletown 21769	13	4.2	4	6.6
Monrovia 21770	6	1.9	4	6.6
Mt. Airy 21771	12	3.8	1	1.6
Myersville 21773	7	2.2	2	3.3
New Market 21774	17	5.4	3	4.9
New Windsor 2177	6 1	0.3	0	0.0
North Frederick				
21703	1	0.3	0	0.0
Point of Rocks 217	77 3	1.0	0	0.0
Rocky Ridge 21778	2	0.6	0	0.0
Sabillasville 21780	2	0.6	0	0.0
Smithsburg 21783	2	0.6	0	0.0
Thurmont 21788	20	6.4	1	1.6
Union Bridge 2179	1 5	1.6	0	0.0
Urbana 21704	1	0.3	1	1.6
Walkersville 21793	13	4.2	3	4.9
Woodsboro 21798	4	1.3	1	1.6
Totals	312	100.0%	61	100.0%

Source: MFN/LOCATE: Child Care, 6/19.

NOTE: Percentages may not total 100% because of rounding.

<sup>\*\*</sup> Federally funded programs which include Head Start, Early Head Start and Home-based Head Start.

<sup>\*\*\*</sup>State funded.

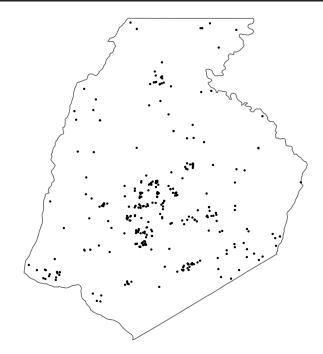
<sup>\*</sup>Self reported data from Maryland Nonpublic Schools as reported to MSDE.\*Self reported data from Maryland Nonpublic Schools as reported to MSDE.

## Frederick County

### Supply of Regulated Child Care

### **Density of Regulated Family Child Care Homes in Frederick County**

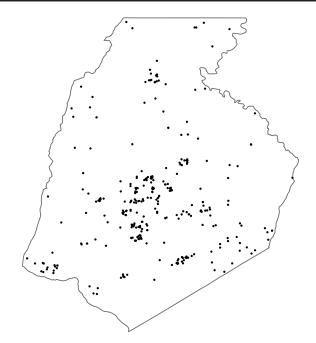
1 dot = 1 home



Source: MFN/LOCATE: Child Care, 6/19.

### Density of Licensed 8-12 Hour Child Care Centers in Frederick County

1 dot = 1 center

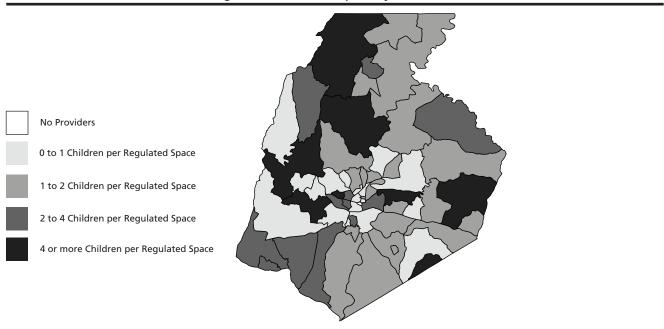


Source: MFN/LOCATE: Child Care, 6/19.

## Demographics

### Supply of Regulated Child Care

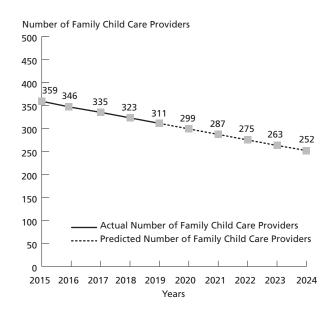
### Number of Children 0-5 Years Per Regulated Child Care Space by Census Tract



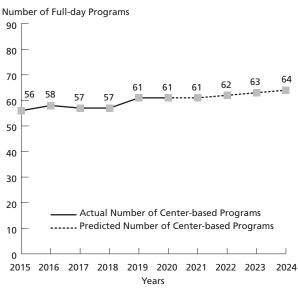
This map is based on census tracts defined by the U.S. Bureau of the Census. It does not accurately delineate land/water boundaries in some census tracts. Sources: U.S. Bureau of the Census, 2010. MFN/LOCATE: Child Care, 6/19.

### Past and Anticipated Growth Patterns for Family/Center Providers

#### Family Child Care Providers in Frederick 2015-2024



### Center-based Programs in Frederick 2015-2024 Full-day (8 to 12 hours)



These predictions were generated with the use of the Multiple Regression Analysis and Forecasting template. The predictions generated by the Model do not reflect the effects of current changes to social programs affecting child care.

Source: MFN/LOCATE: Child Care, 6/19.

## Frederick County

### Demand for Child Care

### Children Served by Age

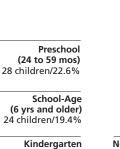
Infant/Toddler

63 children/

50.8%

(unborn to 23 mos)

N=124

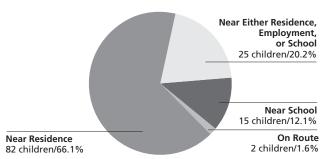


(Age 5)

9 children/7.3%

### Children Served by Locational Preferences for Care

N=124



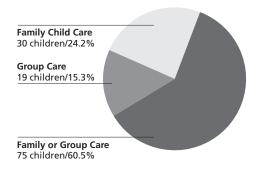
Source: LOCATE: Child Care at Maryland Family Network, Baltimore (7/1/18-6/30/19).

Source: LOCATE: Child Care at Maryland Family Network, Baltimore (7/1/18-6/30/19).

NOTE: Percentages may not total 100% because of rounding.

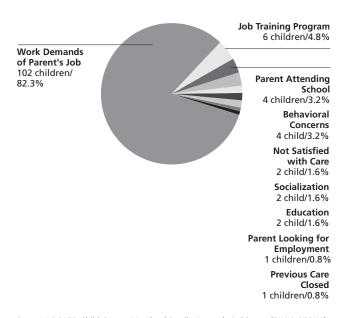
### Children Served by Type of Care Preferred

N=124



### **Reason Child Care is Needed**

N=124



Source: LOCATE: Child Care at Maryland Family Network, Baltimore (7/1/18-6/30/19). NOTE: Percentages may not total 100% because of rounding.

Source: LOCATE: Child Care at Maryland Family Network, Baltimore (7/1/18-6/30/19). NOTE: Percentages may not total 100% because of rounding.

## Demographics

### Demand for Child Care

## Number of Children Served by LOCATE: Child Care 124 children (7/1/18-6/30/19)

## Full-time or Part-time Care Needs of Children Served

N=124

	11=124
Full-time: 91 children (73.4%)	
Part-time: 32 children (25.8%)	
Other*: 1 child (0.8%)	

<sup>\*</sup> Includes requests for sick, backup and temporary care. Source: LOCATE: Child Care at Maryland Family Network, Baltimore (7/1/18-6/30/19).

### Child Care Scholarship Program (CCS)\*

LOCATE Calls received from parents with children eligible for CCS

22 (17.7% of all calls)

## LOCATE Calls received from parents with children receiving CCS

46 (37.1% of all calls)

Source: LOCATE: Child Care at Maryland Family Network, Baltimore (7/1/18-6/30/19). \* Formerly Child Care Subsidy Program

## Major Reasons Parents Could Not Find Child Care in Frederick County

Reason	Count
No vacancies for infant	2
No vacancies for preschool	2
Cost	1

Source: LOCATE: Child Care at Maryland Family Network, Baltimore (7/1/18-6/30/19).

## Major Factors Important to Parents Who Found Child Care in Frederick County

Factor	Count
Cost	12
Proximity to home, work, school	8
Educational program	4
Environment	4
Hours of operation/part time	4
Caregiver	3
Escort	3
Only program/provider with vacancy	3

Source: LOCATE: Child Care at Maryland Family Network, Baltimore (7/1/18-6/30/19).

### Supply of Child Care

### Child Care Scholarship Program (CCS)\*

Family Child Care Providers willing to care for CCS children in Frederick County

34 (10.9% of total family child care providers)

## Child Care Centers willing to care for CCS children in Frederick County

28 (45.9% of total child care centers)

LOCATE: Child Care at Maryland Family Network Baltimore, June 2019.

\* Formerly Child Care Subsidy Program

#### Frederick County FY19 Allocation \$2,011,378 = 337 full-time children

 $\label{thm:control_control_control} \mbox{Source: Maryland State Department of Education, Office of Child Care.}$ 

#### **Special Needs Child Care**

### Family providers who serve/have served children with special needs

177 (56.9% of total family child care providers in Frederick)

## Centers who serve/have served children with special needs

43 (70.5% of total child care centers in Frederick)

Source: LOCATE: Child Care at Maryland Family Network, Baltimore (7/1/18-6/30/19).

### Frederick County

### **Definitions**

Before/After-School Care: School-Age child care offers care to children enrolled in Kindergarten or above. Care is provided before and/or after school and during school holidays/vacations. Programs are licensed by the Office of Child Care. Programs may operate from a school building or other licensed facility.

Census of Population and Housing: There are two versions of the Census questionnaire: a short form which asks a limited number of population and housing questions of all households, and a long form questionnaire which asks additional social and economic questions of a sample of all households. The user should note that data obtained from a sample are subject to sampling variability, and that there are limitations to many of these data.

Child Care: The care or supervision of a child when the child's parent has given the child's care over to another for some portion of a 24-hour-day as a supplement to the parent's primary care of the child. (OCC)

**Child Care Center:** Child care provided in a facility that, for part or all of the day, provides care to children in the absence of the parent. Centers are licensed by the Office of Child Care.

Child Care Scholarship Program (CCS)\*: Provides financial assistance to eligible families in securing care for their children in registered family child care homes or licensed child care centers while parents/guardians are attending school, working, or in job training.

Children with Special Needs: Children who, because of a disability or other special educational, developmental, physical, emotional, behavioral, or medical condition, require additional care, or whose activities are restricted by a certain condition. (OCC)

**Current Median Family Income:** Current median family income is the value shown in a Geolytics report dated July 2019.

**Current Population Estimates:** Current population estimates are based on GeoLytics, Inc. Reports.

**Educational Attainment:** The highest level of school completed or the highest degree received. Educational attainment figures were used for persons over 25 years of age. (U.S. Bureau of the Census)

**Employer-Sponsored Centers:** A child care center located on-site or off-site which is sponsored by a corporation, business, or other employer. Employees are given priority for enrollment slots.

Family Child Care: The care given to a child younger than 13 years old or to a developmentally disabled person younger than 21 years old, in place of parental care for less than 24 hours a day, in a residence other than the child's residence and for which the provider is paid. Regulations allow a family child care provider to care for as many as eight children at any time. (OCC)

Family Household Income: Family includes a householder and one or more persons living in the same household who are related to the householder by birth, marriage, or adoption. A household can contain only one family for purposes of census tabulations. (U.S. Bureau of the Census)

Head Start: Project Head Start provides comprehensive developmental services for children from low-income families. Head Start is comprised of four components including Education, Health, Parent Involvement, and Social Services. Head Start Centers serve children from age 3 to school entry age from income eligible families.

Infant/Toddler: In the State of Maryland, "infant" means a child under 18 months old. "Toddler" means a child 18 months old or older but younger than 2 years old. (OCC) MFN reports "infant" as a child birth through 23 months of age.

**Kindergarten:** An instructional program for children who are 5 years old by September 1st of each academic year. Programs may be operated by a private or public school. Kindergarten is the year of school which precedes entrance to first grade.

**Nursery Schools:** An instructional program approved or exempted by the Maryland State Department of Education for children who are two through four years old. The maximum length of the program is 6 hours per day, however most operate only a few hours per day and may meet only two or three times per week for a nine month period.

Owner Costs with Mortgage (Selected Monthly): The sum of payments for mortgages, deeds of trust, contracts to purchase, or similar debts on the property; real estate taxes; fire hazard, and flood insurance on the property; utilities; and fuels. It also includes, where appropriate, the monthly condominium fees or mobile home costs. A housing unit is owner-occupied if the owner or co-owner lives in the unit even if it is mortgaged or not fully paid for. (U.S. Bureau of the Census)

# FREDERICK

## Frederick County

## Demographics

### **Definitions**

**Part Day:** A program regulated by OCC with an educational focus for children one or two years before entering kindergarten. These programs are usually 2-3 hrs/day, 2-3 days/week, nine months/year.

Pre-Kindergarten: These are publicly funded prekindergarten programs for eligible 4-year-old children administered by local boards of education or qualified vendors. The programs have the overall goal of providing learning experiences to help children develop and maintain school readiness skills necessary for successful school performance. Local school systems shall enroll all 4-year-old applicants from economically disadvantaged or homeless families.

**Poverty Level:** The poverty guideline for a family of four persons was \$25,750 in 2019. (U.S. Department of Health and Human Services, JAN 2019)

Renter Occupied Gross Monthly Rent: Monthly contract rent plus the estimated average monthly cost of utilities and fuels, if these are paid by the renter. All occupied housing units which are not owner-occupied, whether they are rented for cash rent or occupied without payment of cash rent, are classified as renter-occupied. (U.S. Bureau of the Census)

Unemployment Rate: Civilians 16 years old and over are classified unemployed if they (1) were neither "at work" nor "with a job but not at work" during the reference week, and (2) were looking for work during the last four weeks, and (3) were available to accept a job. Also included were civilians who did not work at all during the reference week and were waiting to be called back to a job from which they had been laid off. (U.S. Bureau of the Census)

Youth Camps (Licensed): A day camp, residential camp, travel camp, or trip camp licensed by the Department of Health and Mental Hygiene.

The Maryland Child Care Resource Network is a public/private partnership designed to expand and improve child care delivery in Maryland. Maryland Family Network manages the Network and operates as its Statewide Coordinating Entity. Funding for this publication was made available by Maryland Family Network, the Maryland State Department of Education, and Maryland's business community.

For more information regarding the Child Care Demographic Reports, contact:

#### Maryland Family Network

1001 Eastern Avenue, 2nd Floor Baltimore, Maryland 21202 tel 410.659.7701 fax 410.783.0814 www.marylandfamilynetwork.org

For information regarding technical assistance and training for the child care community, contact:

Child Care Choices 226 South Jefferson Street Frederick, MD 21701 tel 301.662.4549

This publication was produced as a work for hire for the benefit of, and with funds from, the Maryland State Department of Education.

©2020 Maryland State Department of Education ©2020 Maryland Family Network





